

Mecklenburg Transportation System (MTS) Trip Program Modifications April 16, 2024

Kimberly Henderson, Department Director Child, Family and Adult Services (CFAS) Gregory Tanner, Division Director Services for Adults (SFA)

Corsha Caughman, Senior Manager Services for Adults (SFA)

Mecklenburg Transportation System (MTS)

Presentation Overview

- Transit Service Providers
- Pandemic-Related Funding Impacts
- Future Trip Program Modifications
- MTS Service Data
- Community Transportation Resources
- Appendix



Transit Service Providers

- Charlotte Area Transit System (CATS) Largest transit system between Atlanta and Washington, D.C.; 69 local, express and regional bus routes, including LYNX Blue Line, City LYNX Gold Line, vanpools and paratransit
- Special Transportation Services (STS) Paratransit with CATS operating under ADA law that guarantees all trips within system service area
- Mecklenburg County Transportation Services (MTS) MTS and six (6) contracted vendors provide non-emergency transportation for Medicaid recipients and non-Medicaid residents 60 and older or individuals with disabilities; 46 staff; 25 Light-Transit Vehicles; and three 15-passenger vans



MTS Transportation Vendor Partners

Vendor Name	Total vehicles	ADA-accessible Vehicles		
A-1 Wheelchair	10	10		
City Cab	28	1		
Inner City	15	1		
Orange	45	2		
Prestige	30	5		
Royal	51	9		



Medicaid Trips (Mandated)

The County is obligated to ensure that Medicaid recipients have transportation to access medical care. Both MTS and its contracted vendors provide Medicaid transportation.

Fiscal Year	Clients	Trips
FY23	2,460	190,142
FY24 (Jul-Feb)	2,170	144,610



Non-Medicaid Trips (Discretionary)

Maintenance of Health	General Purpose
Medical (Non-Medicaid)	Government/Non-Profit Organizations
Adult Daycare	Paid Employment
Dialysis and Chemotherapy	Financial Institutions
Congregate Nutrition Sites	Fitness Centers
Grocery	Post-Secondary Education
Food Bank	Hair Salons/Barber Shops
Farmer's Market	Faith-Based Organizations



Pandemic-Related MTS Funding Impacts

- From FY21-FY23, MTS received \$8.9M in additional federal funding due to the COVID-19 pandemic:
 - ☐ Coronavirus Aid, Relief, and Economic Security Act (CARES) \$4,095,288
 - ☐ American Rescue Plan Act (ARPA) \$3,861,645
 - ☐ Coronavirus Response and Relief Supplemental Appropriations Act (CRRSAA) \$982,163
- MTS used the federal funding to expand non-Medicaid trip services by 28% (4,472 more trips than in FY21) and facilitate social distancing.



Pandemic-Related Funding Impacts

- CARES Act funding will be fully expended by the end of FY24.
- ARPA/CRRSAA funding will be fully expended before the end of FY25.
- The exhaustion of COVID funding will generate a revenue loss of approximately \$1.54M after FY25.
- Maintaining current service levels would require an additional \$1M of revenue in FY25, \$2.4M in FY26 and continued escalation in future fiscal years.



MTS Trip Program Modifications

For FY25 and beyond, MTS will make the following adjustments to trip services:

- Continue all Medicaid trip services
- Continue all Maintenance of Health trip services
 - Medical, Dialysis, Chemotherapy
 - ☐ Nutrition Sites, Grocery, Food Bank, Farmer's Market, Adult Day Care
- Discontinue General Purpose trip services (eff. July 1, 2024)
 - □ Government/Non-Profit Organizations, Faith-Based Organizations
 - ☐ Employment, Financial Institutions, Post-Secondary Education
 - ☐ Fitness Centers, Hair Salons, Barber Shops



MTS Trip Program Modifications

- Freeze enrollment of new, non-Medicaid customers
- Reinstate \$1.50 passenger trip fare after the required 30-day notice and comment period (July 1, 2024)
- Implement new scheduling and routing software (January 2025)
- Evaluate the feasibility of increasing fares by \$2.00 to align with the \$3.50 CATS/STS fare (FY26)



MTS Trip Program Modifications

- Discontinuing General Purpose trips will reduce costs by \$1.7M and allow MTS to continue providing Maintenance of Health trips that meet the most critical needs of the community.
- The \$1.50 passenger fare was waived from October 2021-present in response to the COVID-19 pandemic. Reinstating the \$1.50 fare will reduce FY25 vendor costsby an estimated \$170,000 out of a total vendor cost of \$3.4 million.

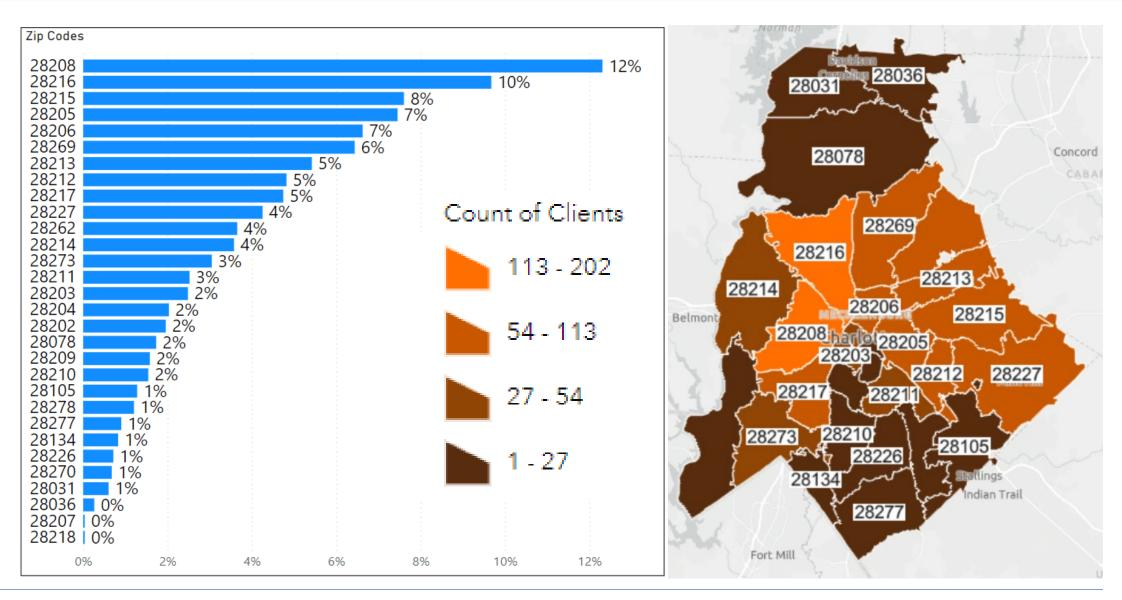
MTS Non-Medicaid Service Data

Trip Type	FY	21	FY22		FY23		FY24 (Jul-Feb)	
	Clients	Trips	Clients	Trips	Clients	Trips	Clients	Trips
Maintenance of Health	1,546	66,254	1,658	80,203	1,898	94,598	1,714	71,452
General Purpose	630	15,471	562	19,943	573	32,783	652	32,499
Total	*1,755	81,725	*1,848	100,146	*2,109	127,381	*1,925	103,951

^{*}Client totals reflect an unduplicated count. Some clients receive both Maintenance of Health and General Purpose trips.

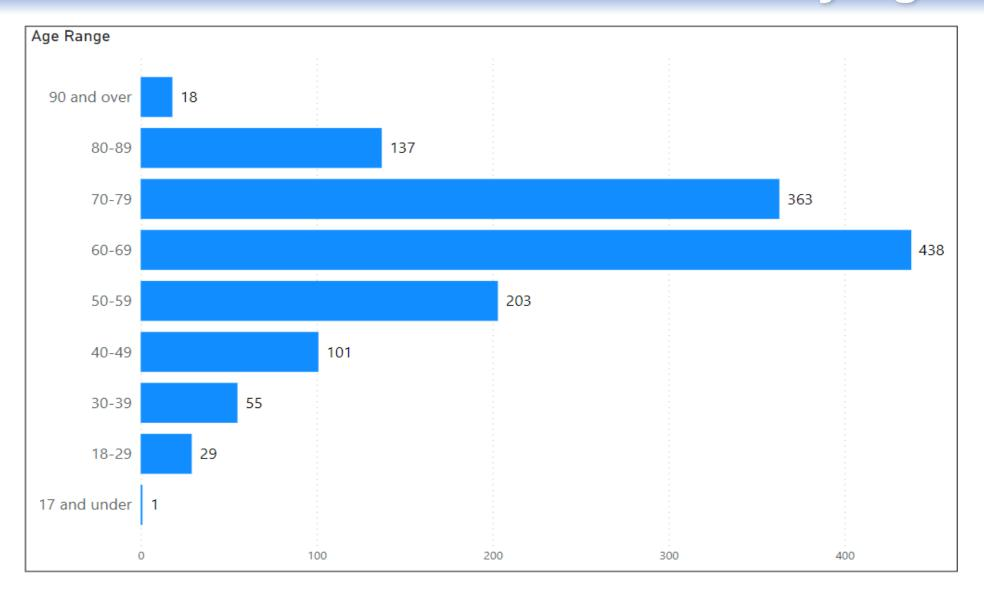


FY24 YTD Non-Medicaid MTS Clients by Zip Code



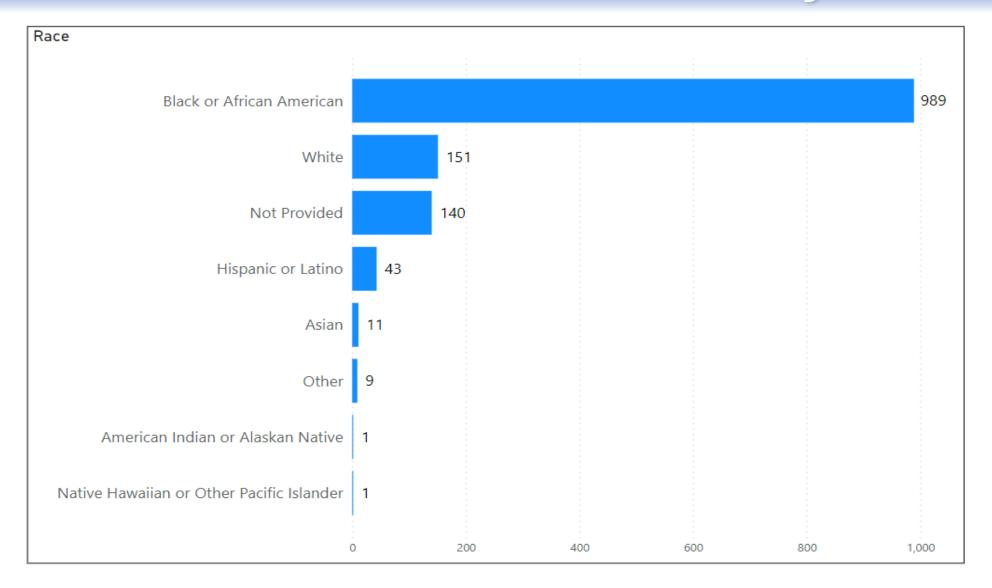


FY24 YTD Non-Medicaid Clients by Age





FY24 YTD Non-Medicaid Clients by Race





Waived Passenger Fares

\$1.50 fare was waived from October 2021-present in response to the COVID-19 pandemic.

Fiscal Year	MTS & Vendor Trips	Waived Fares
FY21	87,614	\$ 131,421
FY22	106,359	\$ 159,539
FY23	131,339	\$ 197,008
FY24 (Jul-Feb)	105,404	\$ 158,106
Total	430,716	\$ 646,074



Local Transit Service Fare Comparison

Provider	Status	Adult One-Way Trip
Iredell County Area Public Transit (ICATS)	Active	\$1.00
MTS	Reinstating July 2024	\$1.50
Fayetteville Area System Transit (FAST) FASTTrac Program	Active	\$2.00
GoDurham ACCESS	Reinstating July 2024	\$2.00
GoWake Access	Active	\$2.00
Union County	Active	\$2.00
GoRaleigh Access	Reinstating July 2024	\$2.50
CATS ADA Paratransit Service (STS)	Active	\$3.50
Wave Transit ADA Paratransit Service (Wilmington)	Active	\$4.00



FY23-FY24 YTD General Purpose Trips

	FY23			FY24 (Jul-Feb)		
Trip Sub-Purpose	Clients	Trips	Cost	Clients	Trips	Cost
Education	28	2,101	\$50,761	23	677	\$21,460
Faith-Based Organizations	35	302	\$5,304	103	1,454	\$44,801
Paid Employment	128	14,083	\$279,186	120	14,171	\$433,912
Park and Recreation	205	11,571	\$177,810	209	8,372	\$234,524
Miscellaneous (government facilities; non-profit organizations; financial institutions; hair salons/barber shops)	299	4,726	\$105,232	448	7,825	\$223,263
Total	*573	32,783	\$618,293	*652	32,499	\$957,960

^{*} Unduplicated client totals



FY23-FY25 Trip Budget Comparison

Funding Source	FY23	FY24	Proposed FY25
CATS/EGP/GATS	\$81,614	\$107,159	\$107,159
VATS	\$39,039	\$30,000	\$30,000
ROAP	\$613,585	\$398,468	\$398,468
Section 5307	\$236,539	\$1,118,816	\$1,197,709
ARPA/CRRSAA	\$0	\$2,346,319	\$1,311,831
CARES	\$1,333,532	\$55,892	\$0
County Match	\$303,978	\$553,623	\$619,333
Total Trip Budget	*\$2,608,287	\$4,610,277	**\$3,664,500

^{*}In FY24, MTS increased vendor rates, which resulted in an increase in the average cost per trip from \$18.96 to \$32.26. If adjusted using FY24 costs, the total FY23 trip budget would be \$4,147,175.85.



^{**}FY25 total does not include Capital funding of \$84,829 (ARPA/CRRSAA) or \$451,964 (\$361,571 Section 5307 + \$90,392 Local Match). Total County local match requirement is \$709,725.

Summary - MTS Trip Program Modifications

- Continue all Medicaid trip services
- Continue all Maintenance of Health trip services
 - Medical, Dialysis, Chemotherapy
 - ☐ Nutrition Sites, Grocery, Food Bank, Farmer's Market, Adult Day Care
- Discontinue General Purpose trip services (eff. July 1, 2024)
 - ☐ Government/Non-Profit Organizations, Faith-Based Organizations
 - ☐ Employment, Financial Institutions, Post-Secondary Education
 - ☐ Fitness Centers, Hair Salons, Barber Shops



Summary - MTS Trip Program Modifications

- The trip reduction strategy will help sustain future MTS operations.
- Reinstating the \$1.50 trip fare will help offset vendor-related expenses.
- The overall strategy will improve overall customer service delivery when paired with anticipated technology enhancements.
- MTS will continue to provide transportation services that help meet the most critical health needs of the community.
- In early May, MTS will begin communicating program modifications to clients and making resource referrals.



Transportation Alternatives

MTS will work collaboratively with our community partners to provide transportation services for our diverse population. Referrals will be made for:

- CATS/STS Paratransit Individuals whose disability impacts their ability to ride the CATS fixed route service; Fee: \$35 (10 tickets)
- Charlotte Regional Center Individuals who need Deaf and Hard of Hearing Services; Fee: \$0
- Disability Rights & Resources Older adults and persons with disabilities who would like to learn how to travel safely and independently within the community;
 Fee: \$0



 First in Families (InReach) – Individuals with intellectual/developmental disabilities; Fee: based on the household size and 300% of the Federal Poverty Guidelines

Metrolina Association for the Blind – Individuals who are visually impaired;
 Fee: \$5-\$20

■ PACE of the Southern Piedmont – Older adults who desire an all-inclusive health care plan, which includes transportation to medical appointments and social activities; Fee: \$0



■ Road to Recovery, American Cancer Society — Individuals who request services for cancer-related medical appointments; Fee: \$0

■ Shepherd's Center of Charlotte – Individuals 55+ who need transportation anywhere in Mecklenburg County; Fee: Donation

 Supportive Services for Veteran Families (Catholic Charities Diocese of Charlotte) – Refugee families only; Fee: \$0



Mecklenburg Transportation System (MTS)

Thank you!

Discussion



Mecklenburg Transportation System (MTS)

APPENDIX



Acronyms

ARPA American Rescue Plan Act

CARES Coronavirus Aid, Relief and Economic Security

CATS Charlotte Area Transit System

CRRSAA Coronavirus Response and Relief Supplemental Appropriations Act

EGP General Assistance Transportation Services

GATS Elderly General Purpose

ROAP Rural Operating Assistance Program

Section 5307 Urbanized Area Formula Program 5307

VATS Veterans Assistance Transportation Services



CATS Paratransit - Charlotte Area Transit System

- https://www.charlottenc.gov/CATS/Paratransit
- **•** (704) 336-5055

Charlotte Regional Centers for the Deaf and the Hard of Hearing

- https://www.ncdhhs.gov/divisions/services-deaf-and-hard-hearing/regional-centers-deaf-and-hard-hearing
- (704) 918-1554 (Video phone)

Disability Rights & Resources

- http://www.disability-rights.org/
- **•** (704) 537-0550



First in Families, by InReach

- https://www.inreachnc.org/first-in-families
- **•** (704) 536-6661

Metrolina Association for the Blind

- https://www.mabnc.org/
- **•** (704) 887-5134

PACE of the Southern Piedmont

- https://www.pacesp.com/
- **•** (704) 887-3840



Road to Recovery - American Cancer Society

- https://www.cancer.org/support-programs-and-services/road-to-recovery.html
- **(800) 227-2345**

Shepherd's Center of Charlotte

- https://www.shepherdscharlotte.org/
- **•** (704) 365-1995

Supportive Services for Veteran Families

- https://www.va.gov/homeless/ssvf/index.html
- **•** (704) 495-3315

