







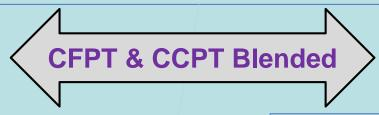


Mecklenburg County
Community Child
Fatality Prevention &
Protection Team (CFPPT)

Bob Simmons
2019 Annual Report to the Board of County
Commissioners
June 18, 2019

### Overview of the Mecklenburg Child Fatality Prevention System

#### **Child Fatality Prevention & Protection Team (CFPPT)**



#### **Prevention Team (CFPT)**

- Reviews all deaths age 0 to 17 years
- Identify systems gaps/deficiencies
- Recommendations for preventive actions

#### **Protection Team (CCPT)**

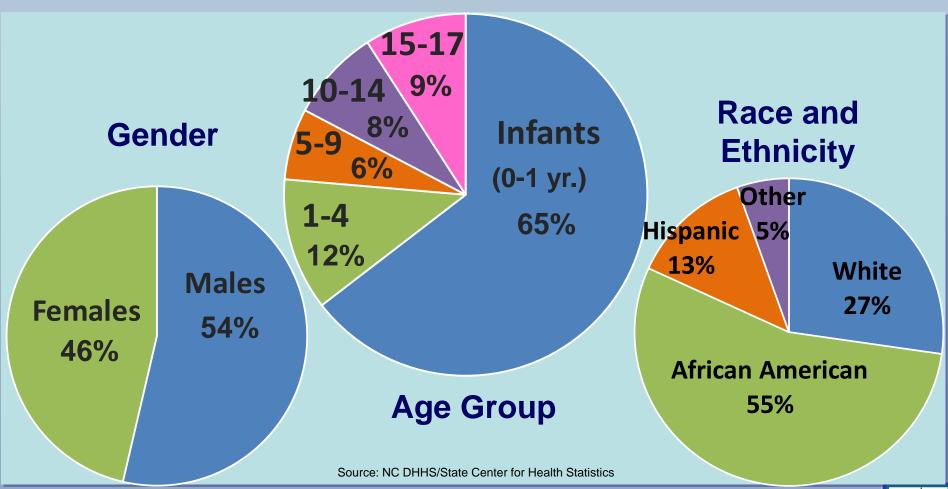
- Review selected cases of children being served by DSS
- Cases in which a child has died as a result of suspected or confirmed abuse/neglect and received DSS services within 12 months of the fatality

**Intensive Review Team** 

via state DSS



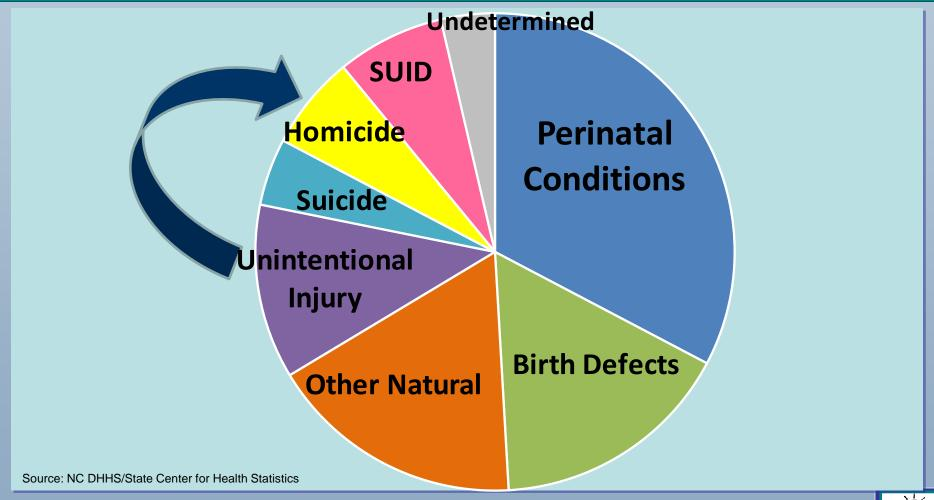
#### Child Deaths by Age Group, Gender, and Race Age 0 to 17 Years (N=110) Mecklenburg County, 2017







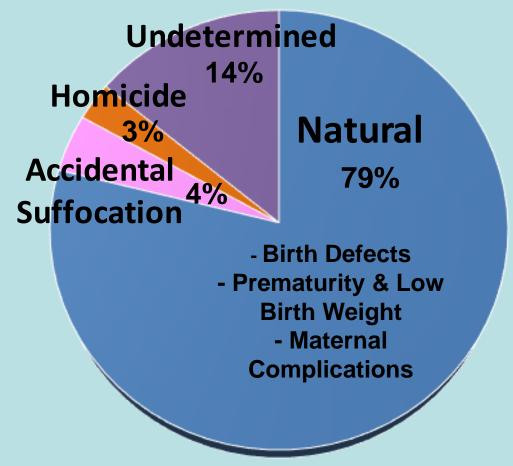
#### Child Deaths by All Causes Age 0 to 17 Years (N=110) Mecklenburg County, 2017







## Percent of Infant Deaths (<1 yr.) by Cause (N=71) Mecklenburg County, 2017

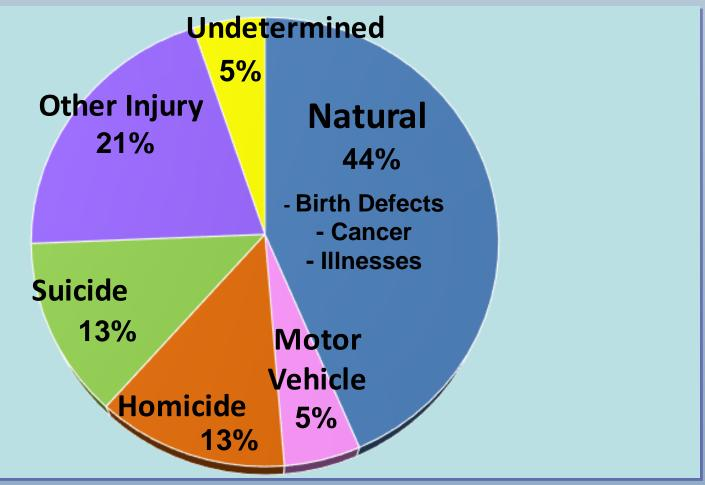


Source: NC DHHS/State Center for Health Statistics





#### Percent of Child Deaths Age 1 to 17 by Cause (N=39) Mecklenburg County, 2017

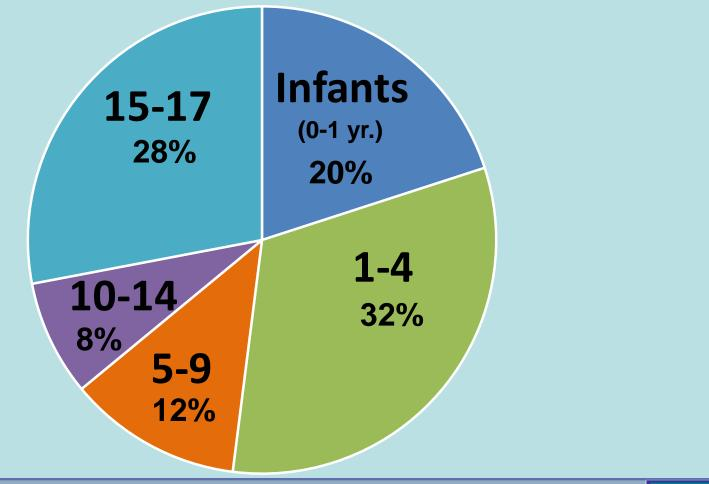








## Preventable Deaths by Age Group (N=25) Mecklenburg County, 2017

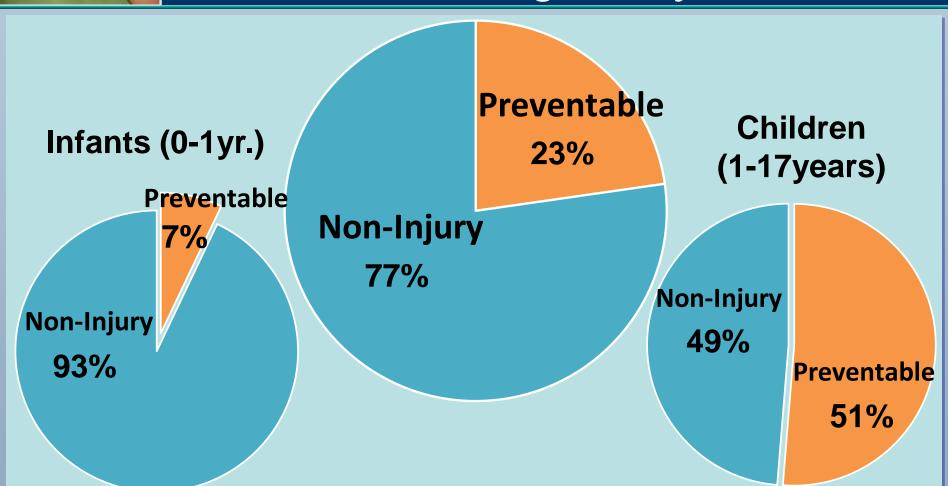


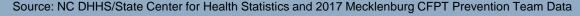






# Preventable vs. Natural Deaths (N=25) Mecklenburg County, 2017



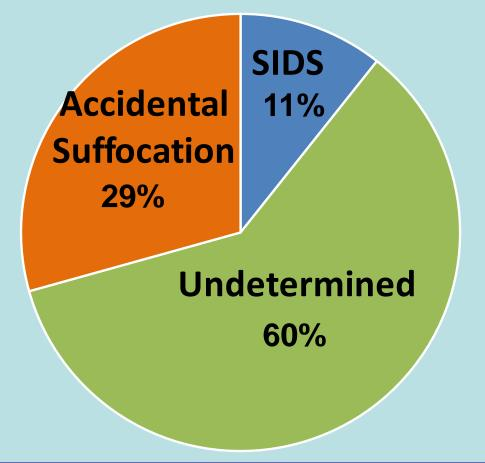






## Sudden Unexpected Infant Death (SUID) by Cause Mecklenburg County, 2011-2017



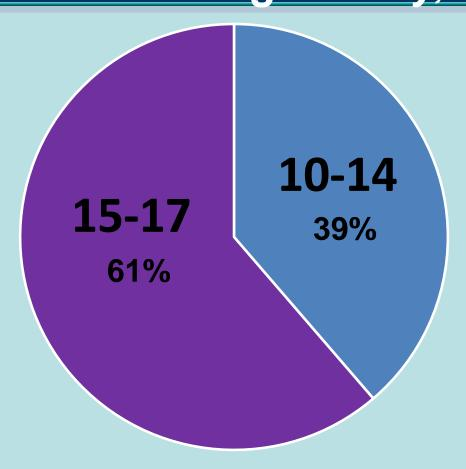








# Teen Suicide by Age Group (10-17 yr.) (N=31) Mecklenburg County, 2012-2017

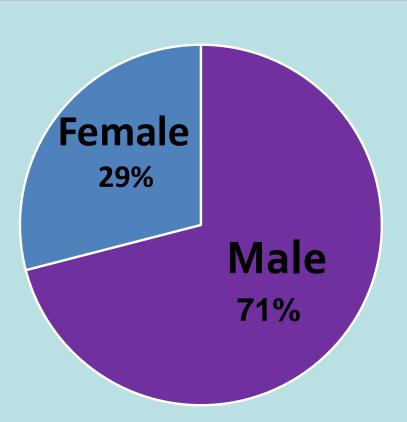


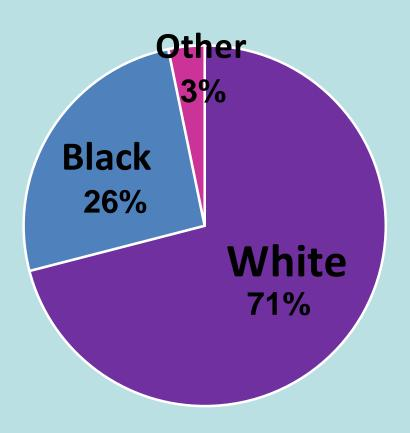
Source: NC DHHS/State Center for Health Statistics





# Teen Suicide by Gender and Race/Ethnicity (N=31) Mecklenburg County, 2012-2017



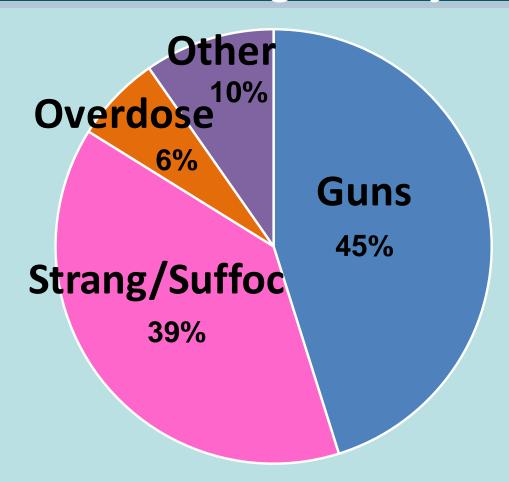








### Teen Suicide by Method (N=31) Mecklenburg County, 2012-2017







#### Social Determinants of Health Infant and Child Deaths Mecklenburg County, 2017

2016 Public Health Priority Area (PHPA) **Mecklenburg County, NC** 

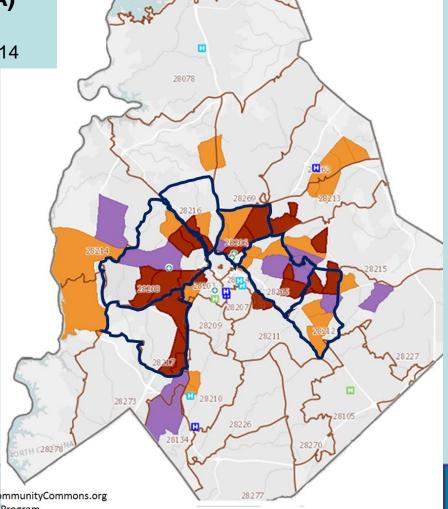
Data Source: American Community Survey, 2010-2014

**Public Health Priority** Area

> >=25% of the population has less than a high school diploma

>=30% of the population lives below the federal poverty level

> Populations below both thresholds (>=30 living below the federal poverty level and >= 25% have less than a high school diploma)



Mapping: Community Health Needs Assessment, located on CommunityCommons.org

Prepared by Mecklenburg County Public Health, Epidemiology Program.





### Recommendations for Child Fatality Prevention in Our Community



Support recommendations for Early Care and Education and Child Family Stability strategies as outlined in the "Leading on Opportunity Report" put forth by the Opportunity Task Force

Support for Public Health initiatives and community strategies aimed at improving family structure, and economic mobility

Support programs and initiatives that aim to reduce the incidence of violence and improve the efficiency of responding to children and adults in our community who have been exposed to trauma







### Keeping Children Safe in Mecklenburg County

### Thank You Mecklenburg County Board of Commissioners!

Thank you to all the CFPPT partners for your participation on the team and your commitment to keeping children healthy and safe!



